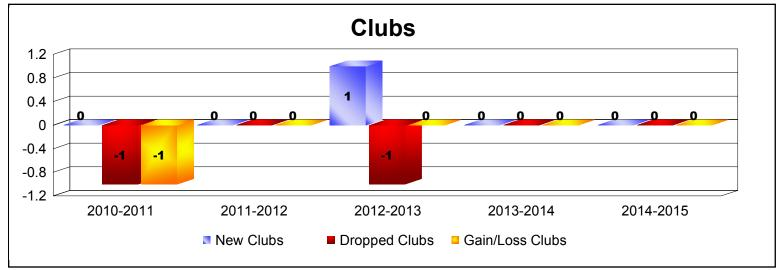
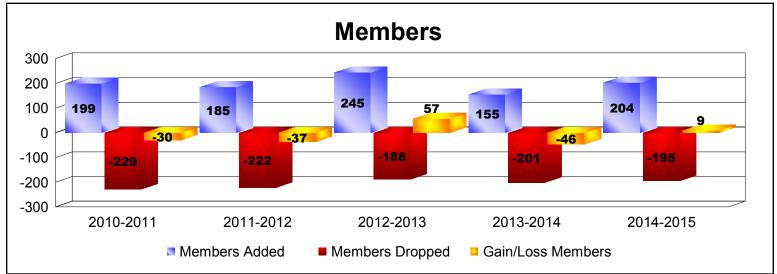
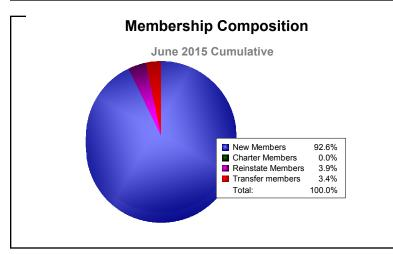
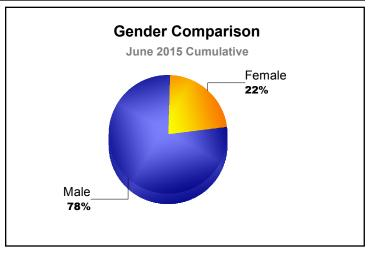
District 5M 7 As of June 2015 Cumulative

Year	New Clubs	Dropped Clubs	Gain/ Loss Clubs	New Members	Charter Members	Reinstate Members	Transfer Members	Total Member Added	Total Members Dropped	Gain/ Loss Members
2010-2011	0	-1	-1	187	0	2	10	199	-229	-30
2011-2012	0	0	0	146	0	22	17	185	-222	-37
2012-2013	1	-1	0	192	43	5	5	245	-188	57
2013-2014	0	0	0	142	0	6	7	155	-201	-46
2014-2015	0	0	0	189	0	8	7	204	-195	9
Average	0	0	0	171	9	9	9	198	-207	-9









MBR0065 Page 1 of 1 7/23/2015 9:07:24AM